



Light Avenue laser series is designed for high performance consumer applications and offers an efficient radiation source for cw and pulsed laser operation. The TO 56 packaged near ultraviolet multimode laser diode has a typical wavelength of 380 nm.



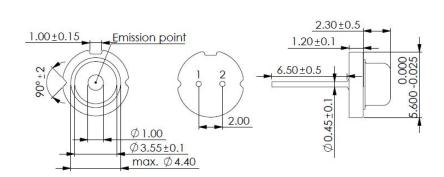
Features

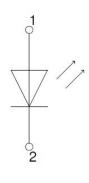
- Multimode
- 5.6 mm TO package

Applications

- Consumer
- Medical
- Sensors
- Industrial applications

Delineation



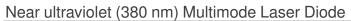


All dimensions in mm.

Material data

DESCRIPTION	MATERIAL	FINISH
Laser diode chip	InAlGaN	
Stem	Fe, Cu	Au plated
Cap	Kovar	Ni plated
Lead pins	Kovar	Au plated
Window	Borosilicated glass	

Version 1.0, 17.03.2022





Electro-optical characteristics (T $_{A}=25~^{\circ}\text{C})^{2}$

SYMBOL	CONDITION	MIN.	TYP. ¹	Max.	Unit
I_{th}			200		mA
V_{F}	$\Phi_e=200\text{mW}$		4.4		V
I_{F}	$\Phi_e=200\text{mW}$		325		mA
λ_{peak}	$\Phi_e=200\text{mW}$	375	380	385	nm
Θ_{\parallel}	$\Phi_e=200\text{mW}$		15		0
$\Theta_{\perp}^{"}$	$\Phi_e=200\text{mW}$		36		0
$\Delta\Theta_{ }$	$\Phi_e=200\text{mW}$	-5		5	0
$\Delta\Theta_{\perp}^{''}$	$\Phi_e=200\text{mW}$	-5		5	0
	$\begin{array}{c} I_{th} \\ V_{F} \\ I_{F} \\ \lambda_{peak} \\ \Theta_{\parallel} \\ \Theta_{\perp} \\ \Delta\Theta_{\parallel} \end{array}$	$\begin{array}{ll} I_{th} & & & \\ V_F & \Phi_e = 200 \text{mW} \\ I_F & \Phi_e = 200 \text{mW} \\ \lambda_{peak} & \Phi_e = 200 \text{mW} \\ \Theta_{\parallel} & \Phi_e = 200 \text{mW} \\ \Theta_{\perp} & \Phi_e = 200 \text{mW} \\ \Delta\Theta_{\parallel} & \Phi_e = 200 \text{mW} \end{array}$	$\begin{array}{lll} I_{th} & & & & \\ V_F & \Phi_e = 200 \text{mW} \\ I_F & \Phi_e = 200 \text{mW} \\ \lambda_{peak} & \Phi_e = 200 \text{mW} \\ \Theta_{\parallel} & \Phi_e = 200 \text{mW} \\ \Theta_{\perp} & \Phi_e = 200 \text{mW} \\ \Delta\Theta_{\parallel} & \Phi_e = 200 \text{mW} \\ & & & & & & & -5 \end{array}$	$\begin{array}{cccccccccccccccccccccccccccccccccccc$	$\begin{array}{cccccccccccccccccccccccccccccccccccc$

Note1: Parallel to the junction plane, perpendicular to the junction plane.

Maximum ratings ($T_A = 25$ °C**)**

PARAMETER	SYMBOL	CONDITION	MINIMUM	Махімим	Unit
Optical power	$\Phi_{\text{e},\text{max}}$			210	mW
Reverse voltage	V_R		2		V
Operating temperature	T _{op}		20	30	° C
Storage temperature	T_{st}		-40	85	° C

Thermal characteristics

Parameter	SYMBOL	VALUE	Unit
Soldering temperature ^{Note2}	T_{sold}	350	°C

Note2: Soldering temperature refers to an iron tip temperature (max. 30 W power) during the solder process. Soldering positions should be 1.6 mm away from the bottom edge of the case. The immersion time must be less than 3 s.

Version 1.0, 17.03.2022

Near ultraviolet (380 nm) Multimode Laser Diode



Caution - Laser radiation!

Depending on the mode of operation, these devices emit highly concentrated visible and/or invisible (IR) light which can be very hazardous to the human eyes and skin. Avoid eye or skin exposure to direct, scattered radiation or through optical lenses. When operating the lasers wear protective glasses with the appropriate level of protection and ensure compliance with the necessary technical, organizational and personal protective measures in accordance with the currently valid safety regulations of laser products. To ensure safe laser operation please contact your laser protection officer. Products which incorporate these devices have to follow the safety precautions given in IEC 60825-1.

Important usage and application information

Lead free product - RoHS compliant.

All products, product specifications and data to improve reliability, function, design or otherwise are subject to change without notice. The information describes the type of component and shall not be considered as assured characteristics.

Due to technical requirements components may contain dangerous substances. For information on the types in question please contact our Sales Organization.

These laser diodes are designed as consumer goods in production and quality, especially in the application areas of computers, measuring equipment, tooling machines, audio visual equipment and home applicances. Please do not use this product for equipment, which needs extremely high reliability and safety in function and precision. Operating the laser diode above the maximum rating even for very short periods of time can damage the laser diode or reduce its lifetime. The laser diode must be operated with a suitable power supply with minimized electrical noise. When using this product, please stay within the maximum ratings, pay attention to the other instructions, conditions and precautions described in this datasheet. We will assume no responsibility for any damages resulting from improper use of this product. During operation, heat is generated in the laser chip. Because of this, the case temperature increases. A rising case temperature can shorten the lifetime of the product. Due to this, a sufficient heat sink should be attached to this product when operating.

Handling and storage conditions

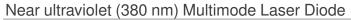
The laser diode is very sensitive to electrostatic discharge (ESD). Proper precautions must be taken.

Every person and other equipment (tool, machines) must be continuously ESD protected. Workers should always wear an antistatic wrist strap.

In order not to damage the hermetic seal of the laser, mechanical stress on the window should be avoided. The cap should not be stressed e.g. by tightening hard, or fixing to the application. Moreover, mechanical stress (bending) on the pins can negatively affect the hermetic seal which also influence the long-term stability.

The laser diodes are preferably stored in trays and encased in an antistatic bag under ambient conditions that are dry at normal temperature. Please refer to the "Storage temperature" range in

Version 1.0, 17.03.2022 3





the data sheet for more information.

Since dust on the window might influence the optical properties of the products, the work area must be kept clean. For information please contact our nearest sales office.

Packing

Laser diodes are arranged in trays. A cover is put on the top of the tray. For shipment the trays are arranged to stacks and placed into an ESD bag and packaging box. Please use the recycling operators familiar to you. If required you can ask for our help. Please get in touch with your nearest sales office. By agreement we will take packing material back, if sorted. Transport costs of any kind must be paid by customers. For packing material that is returned to us unsorted or which we are not obliged to accept, any costs incurred will be invoiced to you.

Returns and complaints

For complaints and returns of material a RMA-number is necessary. Samples for analysis purposes can be send to us without credit.

Shipping conditions

If not otherwise arranged, the "General Terms of Business of Light Avenue GmbH" apply for any shipment. If this document is not familiar to you, please request it at our nearest sales office.

Version 1.0, 17.03.2022 4

Near ultraviolet (380 nm) Multimode Laser Diode



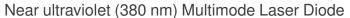
Disclaimer

Attention please! Components used in life-support devices or systems must be expressly authorized for such purpose!

Critical components³ may only be used in life-support devices⁴ or systems with the express written approval by us.

Light Avenue GmbH, its affiliates, agents, and employees, and all persons acting on its or their behalf, disclaim any and all liability for any errors, inaccuracies or incompleteness contained in any datasheet or in any other disclosure relating to any product. Light Avenue makes no warranty, representation or quarantee regarding the suitability of the products for any particular purpose or the continuing production of any product. To the maximum extent permitted by applicable law, Light Avenue disclaims (i) any and all liability arising out of the application or use of any product, (ii) any and all liability, including without limitation special, consequential or incidental damages, and (iii) any and all implied warranties, including warranties of fitness for particular purpose, non-infringement and merchantability. Statements regarding the suitability of products for certain types of applications are based on Light Avenue 's knowledge of typical requirements that are often placed on Light Avenue 's products in generic applications. Such statements are not binding statements about the suitability of products for a particular application. It is the customer's responsibility to validate that a particular product with the properties described in the product specification is suitable for use in a particular application. Parameters provided in datasheets and/or specifications may vary in different applications and performance may vary over time. All operating parameters, including typical parameters, must be validated for each customer application by the customer's technical experts. Product specifications do not expand or otherwise modify Light Avenue 's terms and conditions of business, including but not limited to the warranty expressed therein. Except as expressly indicated in writing, Light Avenue 's products are not designed for use in medical, lifesaving, or life-sustaining applications or for any other application in which the failure of the Light Avenue product could result in personal injury or death. Customers using or selling Light Avenue products not expressly indicated for use in such applications do so at their own risk. Please contact authorized Light Avenue personnel to obtain written terms and conditions regarding products designed for such applications. No license, express or implied, by estoppel or otherwise, to any intellectual property rights is granted by this document or by any conduct of Light Avenue. Product names and markings noted herein may be trademarks of their respective owners.

Version 1.0, 17.03.2022 5





Changes

VERSION	DATE	CONTENT
1.0	17.03.2022	Change management has started.

Published by: Light Avenue GmbH Am Kuehlen Kasten 8 93161 Sinzing Germany www.light-avenue.com info@light-avenue.com @All Rights Reserved

Version 1.0, 17.03.2022

¹Due to the special conditions of the manufacturing processes of lasers, the typical data or calculated correlations of technical parameters can only reflect statistical figures. These do not necessarily correspond to the actual parameters of each single product, which could differ from the typical data and calculated correlations or the typical characteristic line. If requested, e.g. because of technical improvements, these typ. data will be changed without any further notice.

²Light Measurements are done with an accuracy of $\pm 15\%$. Voltage and wavelength are measured with an accuracy of ± 0.1 V and ± 1 nm. Correlation to customer's equipment and products is required.

³A critical component is a component used in a life-support device or system whose failure can reasonably be expected to cause the failure of that life-support device or system, or to affect its safety or the effectiveness of that device or system.

⁴Life support devices or systems are intended(a) to be implanted in the human body,or(b) to support and/or maintain and sustain human life. If they fail, it is reasonable to assume that the health and the life of the user may be endangered..